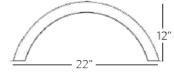


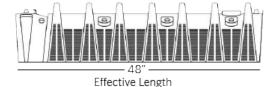
Quick4 Equalizer Chambers

The Quick4 Equalizer Septic Chamber fits in 36" wide trenches and is ideal for curved or straight systems, thanks to the patent-pending Contour Swivel Connection which permits 15 degree turns, right or left. Compact nesting provides more trench length in equivalent stack height. Plus, the chamber's 4 ft length and latching mechanism provides optimal installation flexibility. The Quick4 Equalizer chamber supports wheel loads of 16,000 lbs per axle with only 12" of cover and is certified by the International Association of Plumbing and Mechanical Officials (IAPMO).





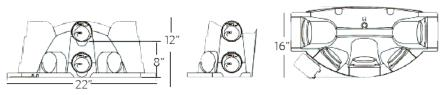




²ump Chambers & Lift Stations

Part #	Description	Dimensions ((in)
Q4EQ36	Quick4 Equalizer Chamber	53 L x 22 W x 12 H
Q4EQ36E	Quick4 Equalizer Multi-Port End Cap	22 W

The MultiPort end cap fits on either end of the Quick4 EqualizerChamber and allows multiple piping options. Six molded-in inlets/outlets allow for maximum piping flexibility. Patent-pending tear-out seals on inlet ports provide a tight fit to the pipe, eliminating pipe fittings and making looping ends easy.



BARR Plastics Inc. | Abbotsford, BC | 1.800.665.4499 Toll Free